

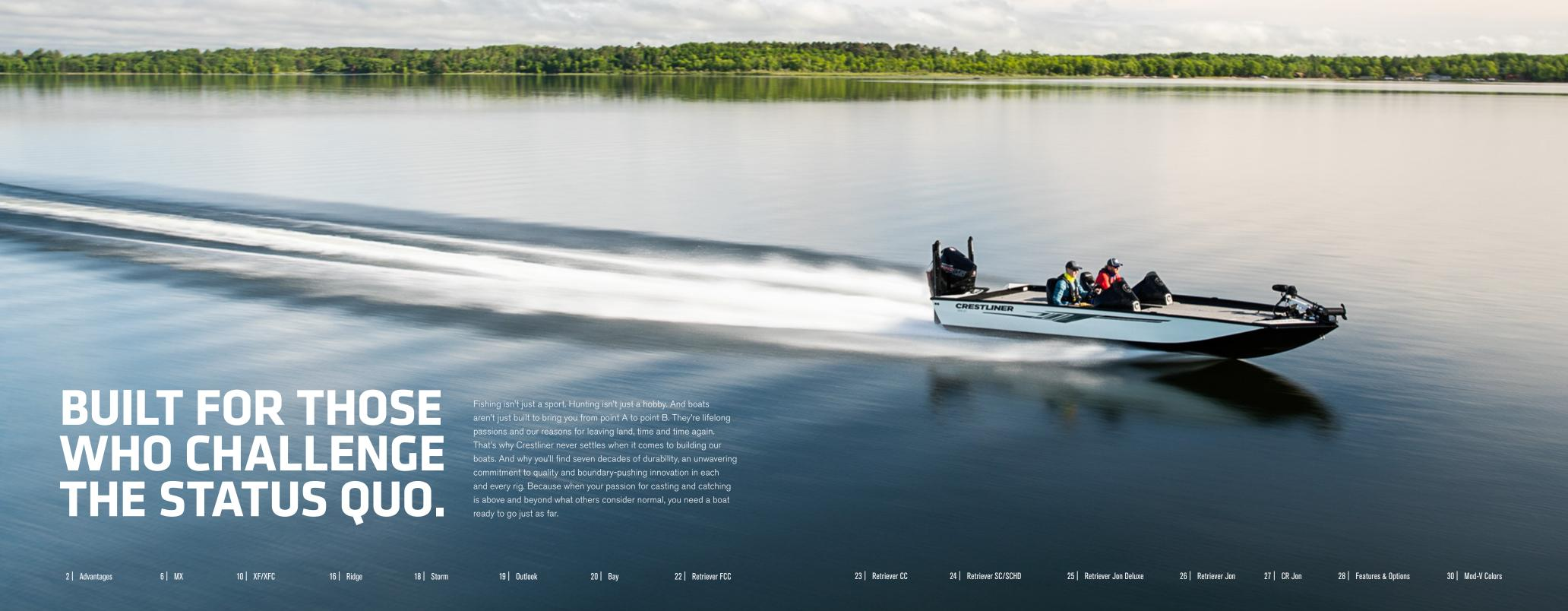
2021 MOD-V CATALOG



CRESTLINER

75

EST. 1946





FORGED WITH STRENGTH. DEFINED BY DURABILITY.



NO WOOD. NO CAUGHT LINES. NO MAINTENANCE.

Countless innovations seamlessly integrated in to the design. Simply put, Crestliner boats are welded to stand the test of time and built to perform.



1 MULTI X HULL

Crestliner Mod-V hulls utilize a multipiece design with formed-in strakes built in to the construction and extruded longitudinal ribs under the decking. This produces superior strength, stability and durability.

2 EXTRUDED FULL-LENGTH KEEL

The backbone of every Mod-V, the extruded full-length keel is constructed using an interlocking tongue-and-groove-seam construction method, providing strength and a smooth ride.

WELDING PROCESS

Crestliner uses handcrafted, continuously welded seams on our hull for unbeatable strength, durability and a watertight fit.

SUPERIOR STRUCTURAL INTEGRITY

Under the floor of a Crestliner is a rock-solid foundation with an intricate stringer system providing a safe, smooth ride.

BROAD BEAM DESIGN

With an advanced broad beam design, Crestliners have more deck space and larger casting platforms—perfect for fishing all day.



WOOD-FREE CONSTRUCTION

From rugged transoms to solid decking, the Crestliner lineup gives you the durability, consistency and quality of 100% aluminum construction.

Not all processes, features and statements apply to every Crestliner boat model.

THE **CRESTLINER**. ADVANTAGE

ENDURING OUALITY

At Crestliner, integrity
and passion drive every
decision we make. We take
pride in our generations of
engineering innovation—
designing boats that last



CONSECUTIVE CSI AWARDS



LIMITED LIFETIME WARRANTY

Protect every purchase with a limited lifetime warranty on mainseam welds, a three-year bow-to-stern warranty on virtually everything else and the ability to transfer warranties to future owners. (See warranty for details. Warranty differs on CR Jon boats.)

BRINGING THE MX 21 TO LIFE.



The engineers equipped the MX 21 with a MercuryPro XS® 250 HP engine, giving anglers plenty of power and speed to reach their spots quicker—and making it a true tournament boat. Smith put it best: "There's nothing like blasting off with 250." Plus, with the MX 21's ability to plane quickly and outperform fiberglass boats in shallow water, you won't just get there faster, you'll be able to reach spots others can't for more access to better trophies.

"CRESTLINER
HAS BEEN MY
PLATFORM
TO SUCCESS,
AND THE
MX 21 IS THE
FUTURE OF
EXCELLENCE."

CRESTLINER
NATIONAL PRO TEAM
MEMBER JOHN COX



When it came to the bow casting deck, the engineers only kept one word in their heads: massive. And with MX 21's 60 square feet of space—mission accomplished. As for storage, the amount of room is almost unbelievable. Even our pros have trouble filling it all. The rod storage was moved to the sides of the boat and the tackle storage moved to the center, eliminating hassle and allowing you to keep your focus on what matters most: catching fish.

After countless hours of planning, building and refining, the final result is a tournament-level boat filled with every professional-grade feature imaginable—and perfect for any passionate bass angler. "Crestliner has been my platform to success and the MX 21 is the future of excellence," said Cox. From its early stages to its final construction, one thing's for sure: There's nothing like the MX 21.

The MX 21 is the newest member of the Crestliner family. But long before it hit the water, our engineering team and a few of our National Pro Team members—John Cox, Casey Smith and Angling Ace Trevor McKinney—joined forces to make it come to life in an incredible way.

In initial development conversations, the pro team laid out a few must-haves for the MX 21—features they knew would make the boat unlike anything else out there and the obvious choice for any serious bass angler.


It needed power, speed and endurance for long-distance tournament runs. It needed shallow-water performance like never before. And it needed tons of room for both casting and equipment. "I want the best," said Cox. "And something I can take anywhere."

Keeping the pro team's wish list in mind, the team of engineers also set out to make the boat extremely accessible—one that would get the seal of approval from anyone looking to elevate their bass game. Now it was time to put ideas to aluminum.






















The aft deck includes an impressive 45-gallon livewell to keep your catches healthy until weigh-in, compartments that can easily house four batteries and a large platform for casting.





Rod Storage Storage Livewell



FEATURES & OPTIONS

Rod Storage Holds 5 Rods Each

Pro Seat & Butt Seat

Folding Center Seat (Doubles as a Step-to-Stern Deck)*

John Cox Package*

HOT FOOT™ Throttle*

USB & Two Speakers*

Glove Box & Windscreen*

Port Console with

BOSS Audio Stereo with Bluetooth,®

SPECIFICATIONS

MX 21 Overall Length 21' 6" 6.55 m 7.69 m Boat/Motor/Trailer Length 25' 3" Boat/Motor/Trailer Width 8' 2" 2.49 m Boat/Motor/Trailer Height 5' 10" 1.78 m 97" 246 cm Beam Transom Height 20" 51 cm Deadrise 10° 10° Weight (Boat only, dry) 1,567# 711 kg Max Capacity (Weight/Person) 1.363#/4 618 kg/4 250 250 Max HP Capacity 151 L Fuel Capacity 40 gal Aluminum Gauge Bottom .125" .318 cm

COLORS

BASE/ACCENT/INTERIOR

Black Metallic/Black Metallic/Gray

Silver Metallic/Silver Metallic/Gray

Bright White/Bright White/Gray

True Blue Metallic/True Blue Metallic/Gray

Fire Red Metallic/Fire Red Metallic/Gray

Black Metallic/Silver Metallic/Gray

Black Metallic/Bright White/Gray

Silver Metallic/Black Metallic/Grav Silver Metallic/Bright White/Gray

Bright White/Black Metallic/Gray

Bright White/Silver Metallic/Gray Limited-edition colors available. See your local dealer for details.

KEY FEATURES



MASSIVE BOW CASTING DECK

The spacious 60-square-foot casting deck features impressive storage volume with port and starboard rod lockers and a center storage locker—all complete with reinforced, lockable lids a massive 96" beam and an advanced water-management system for full drainage.



AMPLE BOW STORAGE

Locking port and starboard lockers can each accommodate five rods (up to 8'), and an additional center storage compartment has plenty of room for additional rods, tackle boxes and the rest of your essential gear.


PREMIUM FIBERGLASS CONSOLE

Ride in style with the state-of-the-art fiberglass console that includes space for your choice of 12" flush-mount electronics. Passenger console optional.

Premium Helm & Passenger Seating

& Easy-to-Reach Battery Storage Bow Port & Starboard Locking

8 CRESTLINER.COM













XF 189 | XF 179 XF

CONFIGURATION

XF 189

See crestliner.com for additional floor plans.







Rod Storage Storage Livewell

SPECIFICATIONS

XF 189

6.60 m

229 cm

*150 HP with Max Performance package

Overall Length 18' 10" 5.74 m 21' 8" Boat/Motor/Trailer Length Boat/Motor/Trailer Width Boat/Motor/Trailer Height 6' 6" 90" Beam Transom Height Deadrise Weight (Boat only, dry) 1,280# 581 kg Max Capacity (Weight/Person) 1,279#/4 580 kg/4 Max HP Capacity 115/150* 115/150* Fuel Capacity 21 gal Aluminum Gauge Bottom .100"

COLORS

XF 179

20' 9"

6' 6"

90"

21 gal

.100"

17' 8" 5.38 m

7' 7" 2.31 m

1,190# 502 kg

1,178#/4 555 kg/4

6.32 m

1.98 m

229 cm

51 cm

.254 cm

BASE/ACCENT/INTERIOR

Black Metallic/Black Metallic/Gray Silver Metallic/Silver Metallic/Gray Bright White/Bright White/Gray

True Blue Metallic/True Blue Metallic/Gray* Fire Red Metallic/Fire Red Metallic/Gray*

Silver Metallic/Black Metallic/Grav* Silver Metallic/True Blue Metallic/Gray*

Silver Metallic/Fire Red Metallic/Grav* Aluminum/Black Metallic/Gray*

Aluminum/True Blue Metallic/Gray* Aluminum/Fire Red Metallic/Gray*

Mossy Oak® Breakup* Mossy Oak® Shadowgrass*

Interior standard is gray carpet. Optional Crest-Liner interior coating in matte gray available with any full exterior color or two-tone paint options.

Limited-edition colors available. See your local dealer for details.

KEY FEATURES



WIDE CASTING DECK

The XF's 90" beam offers a wider casting deck complete with ample rod and gear storage. (XF 189 shown)



23-GALLON STERN LIVEWELL

A large casting platform with a 23-gallon aerated livewell and built-in timer is right where you need it, when you need it.



SEATING WITH STORAGE BELOW

to hold 11 rods at 8' capacity. (XF 189 only)

Helm and passenger folding bucket seats include a center storage/step box and two drink holders. Below each seat is storage to stow gear and keep items secure.

FEATURES & OPTIONS

Bow & Stern Deluxe Fishing Seats Port Rod Ramp with Topside Rod Straps Recirculating Livewell System*

SureMount Gunnel System with Optional Accessories

HOT FOOT™ Throttle

*Optional

Pro Package*

Paddle Trim*

(Learn more on page 28)

XF 189 | XF 179 13







MAXIMIZE **BOW STORAGE**

Stow, store and access more from the bow with a locking storage compartment, 23-gallon center livewell and center storage compartment. (XFC 189 shown)





CONFIGURATION

XFC 179

See crestliner.com for additional floor plans.



Side Console

Rod Storage Storage Livewell

CIFICATIONS	XFC 189		XFC 179	
l Length	18' 10"	5.74 m	17' 8"	5.3
Motor/Trailer Length	21' 8"	6.60 m	20' 9"	6.3
Motor/Trailer Width	7' 7"	2.31 m	7' 7"	2.3
Motor/Trailer Height	6' 6"	1.98 m	6' 6"	1.9
	90"	229 cm	90"	22
m Height	20"	51 cm	20"	51
se	10°	10°	10°	10'
t (Boat only, dry)	1,330#	603 kg	1,240#	56
apacity (Weight/Person)	1,279#/4	580 kg/4	1,178#/4	53
P Capacity	115/150*	115/150*	90	90
apacity	21 gal	79.5 L	21 gal	79
num Gauge Bottom	.100"	.254 cm	.100"	.25

*150 HP with Max Performance package

COLORS

BASE/ACCENT/INTERIOR

Black Metallic/Black Metallic/Gray Silver Metallic/Silver Metallic/Gray Bright White/Bright White/Gray

True Blue Metallic/True Blue Metallic/Gray* Fire Red Metallic/Fire Red Metallic/Gray* Silver Metallic/Black Metallic/Gray*

Silver Metallic/True Blue Metallic/Gray* Silver Metallic/Fire Red Metallic/Gray*

Aluminum/Black Metallic/Gray* Aluminum/True Blue Metallic/Gray*

Aluminum/Fire Red Metallic/Gray* Mossy Oak® Breakup*

Mossy Oak® Shadowgrass*

Interior standard is gray carpet. Optional Crest-Liner interior coating in matte gray available with any full exterior color or two-tone paint options.

Limited-edition colors available. See your local dealer for details.

KEY FEATURES



THREE-ACROSS BOW PEDESTAL BASES

Customize the setup of your fishing experience with three bow pedestal bases.



BOW & STERN LIVEWELLS

Twenty-three-gallon aerated livewells in both bow (shown) and stern feature bait buckets suited for crappie anglers and an optional recirculating system for stern livewell.



The XFC's bow is highly versatile thanks to a panel that includes space for a 7" flush-mount graph, trim switch and trolling motor plug.

FEATURES & OPTIONS

Fiberglass Console with Multifunction Gauges & Space for 12" Flush-Mount Graphs Bow Rod/Gear Storage Compartments Spacious Bow & Stern Casting Deck SureMount Gunnel System with Optional Accessories

Bow & Stern Deluxe Fishing Seats HOT FOOT™ Throttle Paddle Trim

Pro Package* (Learn more on page 28)

14 CRESTLINER.COM XFC 189 | XFC 179 15

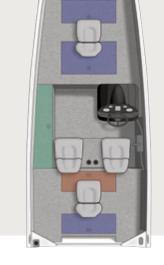




CONFIGURATION

1700

Side Console



Rod Storage Storage Livewell

SPECIFICATIONS

Overall Length Boat/Motor/Trailer Length Boat/Motor/Trailer Width 5' 9" Boat/Motor/Trailer Height 85" Beam Transom Height Deadrise 3.5° Weight (Boat only, dry) Max Capacity (Weight/Person) Max HP Capacity 75 Fuel Capacity 21 gal Aluminum Gauge Bottom .100"

1700 RIDGE

.254 cm

16' 11" 5.16 m Black Metallic/Black Metallic/Gray 20' 10" 6.35 m Silver Metallic/Silver Metallic/Gray 7' 1" 2.16 m Bright White/Bright White/Gray 1.75 m True Blue Metallic/True Blue Metallic/Gray* 216 cm Fire Red Metallic/Fire Red Metallic/Gray* Aluminum/Black Metallic/Gray* 985# 447 kg Mossy Oak® Breakup* Mossy Oak® Shadowgrass* 1.128#/4 512 kg/4 79.5 L

COLORS

BASE/ACCENT/INTERIOR

Aluminum/True Blue Metallic/Gray* Aluminum/Fire Red Metallic/Gray*

Interior standard is gray carpet. Optional Crest-Liner interior coating in matte gray available with any full exterior color or two-tone paint options. *Optional colors

FOR EVERY LEVEL OF

PASSION.

The best boats have the ability to make you better. For all kinds of anglers-everyday, amateur and up-and-coming-the Ridge offers exactly what you need to take your bass- or crappie-catching game to the next level: a spacious casting deck, generous rod storage, a premium console and plenty of customizable features.

KEY FEATURES



PORT ROD STORAGE Lockable port rod storage holds five rods at 8' capacity.



CONSOLE

Feature-rich console comes standard with switch panel, drink holder, Humminbird® PiranhaMAX 4 fish finder.



STERN LIVEWELL

A 16-gallon stern aerated livewell keeps your catch fresh all day.

LARGE BOW CASTING DECK Comes with two large storage compartments to hold all the gear you need for a day on the lake. Shown with optional three-across

bow pedestal bases.

FEATURES & OPTIONS

Choice of MotorGuide™ or Minn Kota™ 45/45 12V Trolling Motor

Deluxe Folding Bucket Seats with Storage Below

SureMount Gunnel System with Optional Accessories

Bow & Stern Deluxe Fishing Seats Camouflage Paint & Crest-Liner Interior Coating*

Three-Across Bow Pedestal Bases*

1700 RIDGE **17** 16 CRESTLINER.COM



1600 STORM

6' 6"

5' 8"

610#

.100"

4.88 m

5.79 m

1.98 m

1.72 m

191 cm

51 cm

277 ka

.254 cm

936#/3 424 kg/3



BOW LIVEWELL

17-gallon aerated with bait bucket.



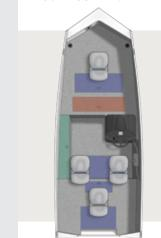
CONSOLE

Includes switch panel, drink holder & Humminbird® PiranhaMAX 4 fish finder.



PORT ROD STORAGE Locking, holds five 8' rods.

CONFIGURATION



COLORS BASE/ACCENT/INTERIOR

SPECIFICATIONS

Boat/Motor/Trailer Length

Boat/Motor/Trailer Width

Boat/Motor/Trailer Height

Weight (Boat only, dry)

Aluminum Gauge Bottom

Max Capacity (Weight/Person)

Overall Length

Transom Height

Max HP Capacity

Fuel Capacity

Deadrise

Aluminum/Aluminum/Gray Black Metallic/Black Metallic/Gray* Silver Metallic/Silver Metallic/Gray*

True Blue Metallic/True Blue Metallic/Gray* Fire Red Metallic/Fire Red Metallic/Gray* Mossy Oak® Breakup* Bright White/Bright White/Gray* Mossy Oak® Shadowgrass*

1,101#/4 499 kg/4

1700 STORM

19' 4"

6' 6"

670#

12 gal*

.100"

5.18 m

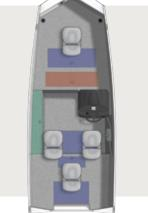
5.89 m

1.98 m

1.72 m

51 cm

Interior standard is gray carpet. Optional Crest-Liner interior coating in matte gray available with any full exterior color. *Optional colors



Rod Storage

Side Console Storage Livewell

See crestliner.com for additional floor plans.

FEATURES & OPTIONS

Underseat Storage

MotorGuide™ or Minn Kota™ 45/45 12V Trolling Motor



FOR A FULL VIDEO WALK-THROUGH OF THE STORM, VISIT CRESTLINER.COM.





COLORS

SPECIFICATIONS

Overall Length

Boat/Motor/Trailer Length Boat/Motor/Trailer Width Boat/Motor/Trailer Height Beam Transom Height Deadrise Weight (Boat only, dry) Max Capacity (Weight/Person) Max HP Capacity Fuel Capacity Aluminum Gauge Bottom

1657 STICK TILLER

4.88 m

5.79 m

1.98 m

1.72 m

198 cm

51 cm

334 ka

45 L

.254 cm

1,101#/4 499 kg/4

6' 6"

5' 8''

737#

12 gal*

.100"

*Portable Fuel Tank

BASE/ACCENT/INTERIOR Aluminum/Aluminum/Gray Black Metallic/Black Metallic/Gray* Silver Metallic/Silver Metallic/Gray*

Bright White/Bright White/Gray* True Blue Metallic/True Blue Metallic/Grav*

Fire Red Metallic/Fire Red Metallic/Grav* Mossy Oak® Breakup*

Mossy Oak® Shadowgrass*

Interior standard is gray carpet. Optional Crest-Liner interior coating in matte gray available with any full exterior color. *Optional colors

1657 SS

CONFIGURATION

Rod Storage Storage Livewell



STARBOARD LOCKING **ROD STORAGE** Holds four rods up to



11-GALLON PORT SIDE LIVEWELL Aerated livewell with removable bait bag.



TEMPRESS SEAT WITH STORAGE BOX

FEATURES & OPTIONS

MotorGuide™ or Minn Kota™ 45/45 12V Trolling Motor Humminbird® PiranhaMAX 4 fish finder Center Seat with Storage Below* *Optional



18 1700 | 1600 STORM 1657 OUTLOOK **19**





PREMIUM FIBERGLASS CENTER CONSOLE

Features a professional-level instrument panel and space for 7" electronics.



FULL BOW CASTING DECK

Extended casting deck with port and starboard rod storage as well as center storage compartment.

SPECIFICATIONS

Aluminum Gauge Bottom

22' 3" Overall Length 6.78 m Boat/Motor/Trailer Length 8.53 m Boat/Motor/Trailer Width 8' 10" 2.69 m 7' 6" 2.28 m Boat/Motor/Trailer Height 249 cm 61 cm Transom Height 15° 15° Deadrise Weight (Boat only, dry) 1.912# 867 ka 1,923#/8 872 kg/8 Max Capacity (Weight/Person) 200 200 Max HP Capacity Fuel Capacity 41 gal 155 L

will help you navigate big freshwater or saltwater bays like never before.

2200 BAY

.125"

.318 cm

COLORS

BASE/ACCENT/INTERIOR

Black Metallic/Black Metallic/White Bright White/Bright White/White

True Blue Metallic/True Blue Metallic/White*

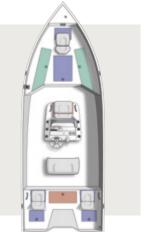
Fire Red Metallic/Fire Red Metallic/White* Bright White/Black Metallic/White

Bright White/Silver Metallic/White

Bright White/True Blue Metallic/White Interior standard is Crest-Liner interior coating. *Optional colors

Limited-edition colors available. See your local dealer for details.

CONFIGURATION



2200 Center Console Rod Storage

Storage Livewell

See crestliner.com for additional floor plans.

FEATURES & OPTIONS

Ample Seating

MB Quart® GMR-3 AM/FM Stereo with Bluetooth® & Two Speakers*

*Optional

Storage, Lights & Four Rocket Launcher Rod Holders in T-Top* Stainless Steel Flip-Up Cleats* Platinum-Edition Package*





console and plenty of stability so you can get the most out of your day-no matter how you spend it.

1800 BAY

5.64 m

6.71 m

2.49 m

2.08 m

244 cm

56 cm

10°

552 ka

572 kg/4

150

79.5 L

.279 cm

18' 6"

8' 2"

6' 10"

1.216#

21 gal

96"

2000 BAY

6.22 m

7.92 m

2.44 m

2.13 m

244 cm

51 cm

730 ka

121 L

.279 cm

20' 5"

1.610#

150

32 gal

.110"

1,508#/6

SPECIFICATIONS

Overall Length Boat/Motor/Trailer Length Boat/Motor/Trailer Width Boat/Motor/Trailer Height Beam Transom Height Deadrise Weight (Boat only, dry) Max Capacity (Weight/Person) Max HP Capacity Fuel Capacity Aluminum Gauge Bottom

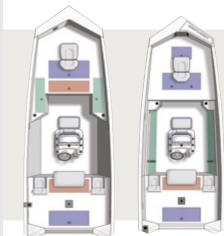
COLORS BASE/ACCENT/ INTERIOR

Black Metallic/Black Metallic/White Bright White/Bright White/White Bright White/Black Metallic/White Bright White/Silver Metallic/White

Bright White/True Blue Metallic/White True Blue Metallic/True Blue Metallic/White* Fire Red Metallic/Fire Red Metallic/White*

Limited-edition colors available. See your local dealer for details. Interior standard is Crest-Liner interior coating, *Optional colors

CONFIGURATIONS



1800

Rod Storage Storage Livewell

2000

Center Console

See crestliner.com for additional floor plans.

BOW DECK WITH STORAGE

The 2000 model includes an 18-gallon livewell. (1800 shown with optional SeaDek® flooring)



FIBERGLASS CENTER CONSOLE

Includes instrument panel, space for electronics and more.



STERN LIVEWELL

Aerated 21-gallon livewell with timer.

FEATURES & OPTIONS

Platinum-Edition Package* Ample Seating Washdown System* Vertical Rod Storage Holds Six Rods *Optional



20 2200 BAY 2000 | 1800 BAY **21**





ALUMINUM FORWARD **CENTER CONSOLE**



SEAT BOX WITH CUSHION & **STORAGE BELOW**



BOW DECK WITH LIVEWELL & STORAGE

1870: 17-gallon livewell 1660: 13-gallon livewell

1660 RETRIEVER FCC SPECIFICATIONS 1870 RETRIEVER FCC

erall Length	18'	5.48 m	16'	4.88 m
at/Motor/Trailer Length	21'	6.40 m	18' 6"	5.64 m
at/Motor/Trailer Width	8'	2.44 m	6' 7"	2.00 m
at/Motor/Trailer Height	6' 10"	2.08 m	5' 8"	1.72 m
am	96"	244 cm	85"	216 cm
nsom Height	27"	69 cm	22"	56 cm
adrise	3.5°	3.5°	3.5°	3.5°
ight (Boat only, dry)	970#	440 kg	835#	379 kg
x Capacity (Weight/Person)	1,578#/7	716 kg/7	1,009#/4	458 kg
x HP Capacity	80 Jet	80 Jet	65 Jet	65 Jet
el Capacity	19 gal	72 L	Portable	Portabl

.254 cm

.100"

Mossy Oak® Shadowgrass*

.254 cm

COLORS

EXTERIOR & INTERIOR

Aluminum Gauge Bottom

Crest-Liner interior coating available as special option with any paint color. *Optional colors

CONFIGURATION



Rod Storage

Center Console

Storage Livewell

See crestliner.com for additional floor plans.

FEATURES & OPTIONS

Quick-Access Portside Rod Rack Accommodates Three Rods

Tunnel Hull for Enhanced Jet-Engine Performance

Lock-Track Gunnel System with Optional Accessories

Leaning Post with Cushion and Folding Footrest*





The Retriever CC is purpose-built to keep everything within reach. The center console lets you navigate difficult waters with ease while giving you quick access to every piece of your essential hunting, fishing and adventure gear.

6' 10"

85"

20"

3.5°

970#

19 gal

.100"

1,578#/7

1860 RETRIEVER CC

5.49 m

6.40 m

2.44 m

2.08 m

216 cm

51 cm

3.5°

440 kg

716 kg/7

90

72 L

.254 cm

SPECIFICATIONS

overali Leliytii
Boat/Motor/Trailer Length
Boat/Motor/Trailer Width
Boat/Motor/Trailer Height
Beam
Transom Height
Deadrise
Weight (Boat only, dry)
Max Capacity (Weight/Per
Max HP Capacity
Fuel Capacity
Aluminum Gauge Bottom

ıgth	23'
dth	8'
ght	6' 10"
	96"
	20"
	3.5°
)	1,125#
/Person)	1,862#/7
	150
	19 gal
m	.100" .125" (SCHD)

2070 RETRIEVER CC

7.01 m

2.44 m

2.08 m

COLORS

EXTERIOR & INTERIOR

*Optional colors

Crest-Liner interior coating available as special option with any paint color.

72 L

.254 cm

.318 cm (SCHD)

Mossy Oak® Breakup* Mossy Oak® Shadowgrass*

CONFIGURATION



Center Console Rod Storage

Storage Livewell

See crestliner.com for additional floor plans.


ALUMINUM CENTER CONSOLE Includes six vertical

rod holders.



BOW LIVEWELL

A 16-gallon aerated bow livewell keeps your catch fresh all day.



SUREMOUNT **GUNNEL ACCESSORY** SYSTEM

Mount our entire line of SureMount accessories for added fishing and hunting versatility.

FEATURES & OPTIONS

Bow & Stern Storage

Port Rod Rack Holds Three Rods Camouflage Paint*

Tunnel Hull for Enhanced Jet-Engine Performance (1860 only)*

Crest-Liner Interior Coating*

Leaning Post*

FOR A FULL VIDEO WALK-THROUGH OF THE RETRIEVER CC, VISIT CRESTLINER.COM.



22 1870 | 1660 RETRIEVER FCC

TRUST IN TOUGHNESS.

Choose from a variety of tough, capable Retriever SC models to ensure your boat is perfectly tailored to your fishing and hunting style. The SCHD even comes standard with a 60-gallon livewell so you never have to leave a trophy behind.

1860 SC

6' 10"

970#

.100"

1.578#/7 716 kg/7

2.08 m

SPECIFICATIONS	
Overall Length	

Boat/Motor/Trailer Length Boat/Motor/Trailer Width Boat/Motor/Trailer Height Transom Height

Weight (Boat only, dry) Max Capacity (Weight/Person)

Deadrise

Max HP Capacity Fuel Capacity Aluminum Gauge Bottom

COLORS EXTERIOR & INTERIOR



2070 SC/SCHD

6' 10"

3.5°

1,125# (SC)

1.862#/7

19 gal

.100" (SC)

6.09 m

7.01 m

2.43 m

2.08 m

244 cm

51 cm

3.5°

72 L

.125" (SCHD) .318 cm (SCHD)

.254 cm (SC)

1,289# (SCHD) 585 kg (SCHD)

510 kg (SC)

Mossy Oak® Shadowgrass*

1760 SC

6' 10"

5.18 m

2.08 m

1.72 m

1,260#/5 572 kg/5

Crest-Liner interior coating available as special option with any paint color.

1660 SC

4.88 m

5.67 m

2.00 m

1.72 m

188 cm

51 cm

3.5°

308 ka

454 ka/4

Portable

16'

5' 8''

3.5°

1.001#/4



BOW LIVEWELL

SC: 16-gallon livewell SCHD: 60-gallon livewell (shown)



OPTIONAL BENCH SEAT WITH STORAGE BELOW



ALUMINUM CONSOLE Includes three vertical rod holders

CONFIGURATION



Side Console

Storage Livewell

1760 SC

Rod Storage

See crestliner.com for additional floor plans.

FEATURES & OPTIONS

SureMount Gunnel Accessory System (N/A SCHD)

Bow, Stern & Underseat Storage Tempress Fishing Seats

Port Rod Rack Holds Three Rods

Camouflage Paint* Crest-Liner Interior Coating*

FOR A FULL VIDEO WALK-THROUGH OF THE RETRIEVER SC/SCHD VISIT CRESTLINER.COM.



1760

SPECIFICATIONS

Overall Length
Boat/Motor/Trailer Length
Boat/Motor/Trailer Width
Boat/Motor/Trailer Height
Beam
Transom Height
Deadrise
Weight (Boat only, dry)
Max Capacity (Weight/Pe
Max HP Capacity
Fuel Capacity
Aluminum Gauge Bottom

1000		1100		1000	
18'	5.49 m	16' 10"	5.13 m	16'	4.88 m
21'	6.40 m	19' 6"	5.94 m	18' 6"	5.64 m
8'	2.43 m	6' 10"	2.08 m	6' 7"	2.00 m
6' 10"	2.08 m	5' 8"	1.72 m	5' 8"	1.72 m
85"	216 cm	85"	216 cm	85"	216 cm
20"	51 cm	20"	51 cm	20"	51 cm
3.5°	3.5°	3.5°	3.5°	3.5°	3.5°
723#	328 kg	707#	321 kg	670#	304 kg
1,659#/6	753 kg/6	1,300#/5	590 kg/5	1,051#/4	477 kg/4
75	75	60	60	50	50
Portable	Portable	Portable	Portable	Portable	Portable
.100"	.254 cm	.100"	.254 cm	.100"	.254 cm

COLORS EXTERIOR & INTERIOR

Marsh Tan

1860

Mossy Oak® Shadowgrass*

Crest-Liner interior coating available as special option with any paint color.



BOW 16-GALLON LIVEWELL



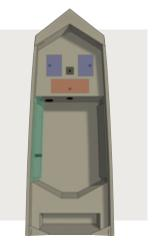
WINGED BENCH Shown with optional

Tempress seat.



QUICK-ACCESS **STARBOARD ROD RACK** Accommodates three rods.

CONFIGURATION



FEATURES & OPTIONS

SureMount Gunnel Accessory System with Optional Accessories

Gun Box with Rod Tubes and Cushion* *Optional

Rod Storage

Storage Livewell

See crestliner.com for additional floor plans.

24 2070 | 1860 | 1760 | 1660 RETRIEVER SC/SCHD





AFT BENCH & **BUILT-IN FLOOR**



ELEVATED BOW



SUREMOUNT **GUNNEL SYSTEM**

FEATURES

& OPTIONS

Decks and Transom

Camouflage Paint*

Gun Box*

*Optional

All-Welded Aluminum Floor,

Crest-Liner Interior Coating*

Side Console Steering Configuration*

The new 45-degree mount allows you to slide accessories along the gunnel for perfect placement.

SPECIFICATIONS

Overall Length Boat/Motor/Trailer Length Boat/Motor/Trailer Width Boat/Motor/Trailer Height Beam Transom Height Deadrise Weight (Boat only, dry) Max Capacity (Weight/Person) Max HP Capacity Fuel Capacity Aluminum Gauge Bottom

	2070		1860		1760		1660		1546	
	20'	6.10 m	18'	5.49 m	17'	5.18 m	16'	4.88 m	15' 1"	4.59 m
	23'	7.01 m	21'	6.40 m	19' 6"	5.94 m	18' 6"	5.64 m	18'	5.49 m
	8'	2.44 m	8'	2.44 m	6' 10"	2.08 m	6' 7"	2.01 m	6'	1.82 m
ı	6' 10"	2.08 m	6' 10"	2.08 m	5' 8"	1.73 m	5' 8"	1.73 m	5' 8"	1.73 m
ı	96"	244 cm	85"	216 cm	80"	203 cm	80"	203 cm	70"	178 cm
ı	20"	51 cm								
ı	3.5°	3.5°	3.5°	3.5°	3.5°	3.5°	3.5°	3.5°	3.5°	3.5°
ı	710#	322 kg	701#	318 kg	690#	313 kg	661#	300 kg	290#	132 kg
ı	1,900#/7	862 kg/7	1,600#/6	726 kg/6	1,151#/5	522 kg/5	1,041#/4	472 kg/4	825#/4	374 kg/
ı	75	75	60	60	50	50	40	40	25	25
ı	Portable									
	.100"	.254 cm	.080"	.203 cm						

COLORS

EXTERIOR & INTERIOR

Mossy Oak® Breakup* Marsh Tan Mossy Oak® Shadowgrass*

Crest-Liner interior coating available as special option with any paint color.

CONFIGURATION



See crestliner.com for additional floor plans.



SPECIFICATIONS Overall Length Beam Chine Width Side Depth Transom Height Weight (Boat only, dry) Max Capacity (Weight/Person) Max HP Capacity	18'	5.48 m	15' 10"	4.82 m	14'	4.27 m	11' 9"	3.58 m	10'	3.04
	75"	191 cm	70"	178 cm	70"	178 cm	56"	142 cm	56"	142
	52"	132 cm	48''	122 cm	48"	122 cm	40"	102 cm	40"	102
Side Depth	21"	53 cm	21"	53 cm	19" (1448/T) 21" (M/MT)	48 cm (1448/T) 53 cm (M/MT)	17"	43 cm	16"	41 cı
Transom Height	20"	51 cm	15" (1648/M) 20" (MT)	38 cm (1648/M) 51 cm (MT)	15" (1448/M) 20" (MT)	38 cm (1448/M) 51 cm (MT)	15"	38 cm	15"	38 c
Weight (Boat only, dry)	475#	215 kg	275#	125 kg	260#	118 kg	107#	49 kg	87#	39 k
	1,375#/6	624 kg/6	1,014#/4 (1648) 973#/4 (M/MT)	460 kg/4	825#/4	374 kg/4	535#/3	243 kg/3	419#/3	190
Max HP Capacity	40	40	35	35	25	25	10	10	5	5

Olive Drab

Marsh Tan

COLORS

EXTERIOR & INTERIOR



CENTER-SEAT WITH GRAVITY-FED LIVEWELL

Utilize smart storage solutions with a spacious flip top and center-seat gravity-fed livewell.



TRANSOM **HANDLES** For easy mobility to and from the water.



OAR-LOCK SOCKETS

Turn your CR Jons into a rowboat with ease.

CONFIGURATIONS



L = Light Model M = Modified-V Bow

T = Tall Transom (20")

See crestliner.com for

additional floor plans.

26 2070 | 1860 | 1760 | 1660 | 1546 RETRIEVER JON

THE CR JON SERIES 27

FEATURES & OPTIONS Add comfort, style, function and fun with a full range of features and options available for most boats. Visit crestliner.com or your local dealer for complete information.





DELUXE SEATS

Extra wide for added comfort and stability. The cushioned backrest conveniently olds down.



TEMPRESS SEATS

No-frills fold-down seat that provides just the right amount of comfort.



Spacious, versatile and lockable storage for fishing rods and hunting equipment, such as guns and ammo.



SUREMOUNT GUNNEL ACCESSORY SYSTEM

Removable SureMount aluminum accessory brackets and mounts let you slide your favorite accessories along the gunnel for perfect placement without drilling.



MAG WHEEL TRAILER

Features include aluminum wheels, steel fenders and ratchet tie-down. Available on the XF and XFC.



TRAVEL COVER WITH RATCHET STRAPS

The snug, custom-cut travel cover attaches securely with ratchet straps.



CENTER SEAT

Optional center seat between the helm and passenger seats folds down to become a step to the stern. Available on the PT, XF and XFC. (PT 18 shown)



IOHN COX EDITION PACKAGE

Fish like the pros. The John Cox Edition Package includes an aluminum-polished steering wheel, 3D Chromax badging, stainless-steel compression latches and cup holders, flip-up cleats, two packaged Power Poles and special-edition graphics. Available on the MX 21.



PRO PACKAGE

Up your game with the optional Pro Package. Includes upgraded black sport steering wheel, windscreen, automatic bilge pump, recirculating livewell pump (stern), insulated livewell and storage compartment lids (stern), chrome compression latches, LED interior lights for bow and stern decks, stern livewell and rod locker, ratchet straps and upgraded premium mag wheel trailer. Available on the XF and XFC.

	MX)	(F	X	FC	RIDGE	STO	ORM	OUTLOOK		BAY		RETRI FO			RE	TRIEVI	ER CC/	SC/SCI	H D			TRIEV N DELU			RET	RIEVER	JON	
	21	189	179	189	179	1700	1700	1600	1657	2200	2000	1800	1870	1660	2070 CC		2070 SCHD		1860 SC	1760 8C	1660 8C			1660	2070	1860	1760	1660) 15
CONSOLE Console Configurations Offered	SC/DC	99	SC	SC	SC	SC	SC	SC	SS	CC	CC	CC	FCC	FCC	CC	SC	SC	CC	SC	SC	SC	TL	TL	TL	TI /90	TI /CC	TL/SC	TI /90	TL
SEATING	36700	36	30	00	36	30	00	36	00	00	66	00	166	100	00	00	36	00	36	36	00	IL.	TL.	IL.	11/00	11/00	11.700	11/36	IL
Standard Premium Bucket Seats (2)/ Deluxe Folding w/ Flip-Up Bases (2)	STD/-	-/STD	-/STD	-/STD	-/STD	-/STD	-/-	-/-	-/-	-/-	-/-	-/-	-/-	-/-	-/-	-/-	-/-	-/-	-/-	-/-	-/-	-/-	-/-	-/-	-/-	-/-	-/-	-/-	-
Standard Seats w/ Pedestal (Deluxe/Tempress)	-/-	2/-	2/-	2/-	2/-	2/-	-/2	-/2	-/2	1/-	1/-	1/-	-/-	-/-	-/-	-/2	-/2	-/-	-/2	-/2	-/1	-/-	-/-	-/-	-/-	-/-	-/-	-/-	
Additional Standard Seating	PS/BT	DL	DL	DL	DL	DL	-	-	-	LP/FC/JS	LP/CS/JS	LP/CS/JS	SB	SB	SC			SC				AB	AB	AB	AB	AB	AB	AB	
Optional Seating	BT/PS/CF	BT/PS/CI	F BT/PS/CF	BT/PS/CI	BT/PS/CF	ВТ	-	-	TSS	PLP/DL	DL	DL	LP/TS/SC	LP/TS/SC	LP/TS	BS/TS	BS/TS	LP/TS	BS/TS	BS/TS	BS/TS	TST/TS	TST/TS	TST/TS	TS	TS	TS	TS	
Camo Seats	-	OPT	-	-	-	STD	STD	STD	STD	STD	STD	STD	STD	STD	OPT	OPT	OPT	OPT	OPT	OPT	OPT								
Seat Pedestal Bases	2	2	2	4	4	2 STD/2 OPT	2	2	-	2	2	2	2	2	2	2	2	2	2	2	2	1	1	1	1	1	1	1	
STORAGE																													
Storage Compartment(s)	STD	STD	STD	STD	STD	STD	STD	STD	STD	STD (L)	STD (L)	STD (L)	STD	STD	STD	STD	STD	STD	STD	STD	STD	STD	STD	STD	STD	STD	STD	STD	
Gun Box/Gun Box w/ Rod Tubes and Cushion	-/-	-/-	-/-	-/-	-/-	-/-	-/-	-/-	-/-	-/-	-/-	-/-	-/-	-/-	-/-	-/OPT	-/OPT	-/-	-/OPT	-/OPT	-/OPT	-/OPT	-/OPT	-/OPT	OPT/-	OPT/-	OPT/-	OPT/-	
Rod Storage Compartment (No Tubes)/ pen Rod-Storage w/Max Rod Length	STD (L) 8' 6"*	STD (L) 8'	STD (L) 9'	STD (L) 7' 6"	STD (L) 8' 6"	-/-	-/-	-/-	-/-	-/-	-/-	-/-	-/-	-/-	-/-	-/-	-/-	-/-	-/-	-/-	-/-	-/-							
Open Rod Storage (Tubes)/ # of Rods	-/-	-/-	-/-	-/-	-/-	-/-	-/-	-/-	-/-	-/-	-/-	STD/4	STD/3	STD/3	STD/3	STD/3	STD/3	STD/3	STD/3	STD/3	STD/3	STD/3	STD/3	STD/3	-/-	-/-	-/-	-/-	
Vertical Rod Storage/# of Rods	-/-	-/-	-/-	-/-	-/-	-/-	-/-	-/-	-/-	STD/6	STD/6	STD/6	STD/6	STD/6	STD/6	STD/3	STD/3	STD/6	STD/3	STD/3	STD/3	-/-	-/-	-/-	-/-	-/-	-/-	-/-	
Livewell(s)	A ®	A ®	A ®	A ®	A ®	A ®	A	A	A	A	A	A	A	А	A	A	A	A	A	A	A	A	A	A	-	-	-	-	
ELECTRONICS	0.85	075		0.40		075	0.00	070	0.00																				
Trolling Motor Trolling Motor Harness	DTS	STD	OPT	OPT	OPT	OPT	OPT	OPT	OPT	OPT	OPT	OPT	OPT	OPT	OPT	OPT	OPT	OPT	OPT	OPT	OPT								
and Receptacle	DTS	STD	STD	STD	STD	STD	STD	STD	STD	STD	STD	STD	STD	STD	STD	STD	-	-	-	-									
Battery Charger	OPT	OPT	OPT	OPT	OPT	OPT	OPT	OPT	OPT	OPT	OPT	OPT	OPT	OPT	OPT	OPT	OPT	OPT	OPT	OPT	OPT	OPT	OPT	OPT	OPT	OPT	OPT	OPT	
Depth/Fish Finder	OPT	OPT	OPT	OPT	OPT	STD	STD	STD	STD	OPT	OPT	OPT	OPT	OPT	OPT	OPT	OPT	OPT	OPT	OPT	OPT	-	-	-	-	-	-	-	
INTERIOR Carpeted	STD	0.10	STD																										
Garpeteu SeaDek® Flooring (Bow, Helm Standing Pad, Stern)	- 210	STD -	- 910	- 210	- 210	- 210	- 910	- 210	- 210	OPT	OPT	OPT	-	-	-	-	-	-	-	-	-	-	-	-	-	-	-	-	
Crest-Liner (Spray-In Liner w/ Painted Interior)	-	OPT	STD	STD	STD	OPT	OPT	OPT	OPT	OPT	OPT	OPT	OPT	OPT	OPT	OPT	OPT	OPT	OPT	OPT	OPT								
Painted Interior	-	-	-	-	-	-	-	-	-	-	-	-	STD	STD	STD	STD	STD	STD	STD	STD	STD	STD	STD	STD	STD	STD	STD	STD	
MISCELLANEOUS Camouflage Paint	_	OPT	_		_	OPT	OPT	OPT	OPT	OPT	OPT	OPT	OPT	OPT	OPT	OPT	OPT	OPT	OPT	OPT	OPT								
Gamounage Paint Bilge Pump	STD	STD	STD	STD	STD	STD	STD	STD	STD	STD	STD	STD	STD	STD	STD	STD	STD	STD	STD	STD	STD	STD	STD	STD	UPT	UPI	UPI	UPI	
Deck Cleats	STD	STD	STD	STD	STD	STD	STD	STD	STD	STD	STD	STD	STD	STD	STD	STD	STD	STD	STD	STD	STD	STD	STD	STD					
Horn	STD	STD	STD	STD	STD	STD	STD	STD	STD	STD	STD	STD	OPT	OPT	OPT	OPT	OPT	OPT	OPT	OPT	OPT	-	-	-	_				
Lock-Track Accessory Gunnel	-	-	-	-	-	-	-	-	-	STD	STD	STD	STD	STD	STD	STD	STD	STD	STD	STD	STD	STD	STD	STD	STD	STD	STD	STD	
SureMount Gunnel System	STD	STD	STD	STD	STD	STD**	-	-	-	-	-	-	STD**	STD**	STD**	STD**	-	STD**	STD**	STD**	STD**	STD**	STD**	STD**	STD**	STD**	STD**	STD**	
	STD	STD	STD	STD	STD	STD	STD	STD	STD	STD	STD	STD	STD	STD	STD	STD	STD	STD	STD	STD	STD	STD	STD			STD	STD	STD	

T also has center rod locker w/tubes (PT 20: 10 @ 8'6" & PT 18: 12 @ 8'). ** Requires 45° Accessory Mount

LEGEND: STD = Standard OPT = Optional -= Not Available

CONSOLE: CC = Center Console DC = Dual Console FCC = Forward Center Console SC = Side Console SS = Stick Steer TL = Tiller

SEATING: AB = Aluminum Bench BS = Bench Seat BT = Butt Seat w/Pedestal CF = Center Fold-Down Seat-Step CS = Cooler Seat DL = Deluxe Seat FC = Forward Console Seat JS = Jump Seats LP = Leaning Post PLP = Premium Leaning Post PS= Pro Seat SB = Seat Box w/Cushion & Storage Below SC= Seat Cushions TS= Tempress Seat TSS = Tempress Seat w/ Storage Below TST = Seat for Seat Track

STORAGE: L = Lockable V = Vertical Rod Storage A = Aerated R = Standard Recirculating System ® = Optional Recirculating System

These are just some of the features and options available. Please see the Crestliner website for more information. Some features/options may change based on layout. Every effort was made to ensure that this information was accurate at the time of printing. Crestliner assumes no responsibility for errors in type or in print.

28 CRESTLINER.COM MOD-V FEATURES & OPTIONS 29

MOD-V COLORS

EXTERIOR PAINT











Black Metallic

Silver Metallic

Bright White

True Blue Metallic

Fire Red Metallic

EXTERIOR/INTERIOR PAINT














Olive Drab

Marsh Tan

Mossy Oak® Breakup


Mossy Oak® Shadowgrass

Matte Gray (For Use with Crest-Liner Interior Coating Only)

White (For Use with Crest-Liner Interior Coating Only)

INTERIOR FINISHES

FLOORING







Gray Carpet

SeaDek Flooring (Bay only)

Crest-Liner Interior Coating

*Not all processes, features and statements apply to every Crestliner boat model.

All prices and specifications subject to change. Crestliner reserves the right to discontinue models or change prices, specifications, materials, equipment, solor or design at any time without incurring obligations. Some models are shown with optional features and equipment. Outboard model weights shown in this catalog reflect the approximate weight of the boat only, and do not include weights of the outboard motor or accessories installed. All boats meet or exceed United States Coast Guard regulations, applicable American Boat and Yacht Council standards and are certified by the National Marine Manufacturer's Association. Our proven construction and its durability allow us to offer you one of the best warranties in the industry. Crestliner was the first to offer a limited LIFETIME hull warranty to the original owner. All main seam welds are covered. Interior support construction carries a limited 10-year warranty, Plus, you get a limited 3-year bow-to-stern warranty on virtually everything else. It gets better...Crestliner's warranty is transferable! When it's time to upgrade to a new Crestliner, you have the option to transfer the warranty to the second owner. (Limited Lifetime warranty differs for CR Jon boats.) Some restrictions apply, For complete details, a copy of our limited warranty is attached to each new boat or may be obtained from your Crestliner dealer. Many boats featured in this catalog are shown with available options. See your dealer for details. Every effort was made to ensure that this information was accurate at the time of printing, Crestliner assumes no responsibility for errors in type, in print or in photos. Please follow the rules of safe boating, be courteous to others and respect the marine environment. Special thanks to NMMA®, Onyx®, Fell Marine®, Mercury Marine®, Power-Pole®, and Cass Lake Lodge, Cass Lake, MNL ©2021 Crestliner / A Brunswick Boat Company, Printed in USA